

# City of Marco Island

Meeting Date: February 5, 2024

To: City Council

From: Chief Tracy L. Frazzano

Through: Michael A. McNees, City Manager

Re: December 2023 Monthly City Council Report

This December, the Marco Island Police Department focused efforts on identifying community members in need during the holidays. The MIPD identified tangible resources that could be provided to those in need and opportunities for community engagement and relationship building. On December 3<sup>rd</sup>, the MIPD partnered with the Marco Island Fire Rescue and the Island Country Club Charitable Foundation to host the 3<sup>rd</sup> Annual Christmas First Responders Style. Attendees were provided with a raffle, gift cards, lunch, games, and a visit from the Naples Therapeutic Riding Center ponies. On December 12th, MIPD hosted the "Pickleball with the Police" toy donation drive where community members were encouraged to donate a Toy and challenge each other to a game of pickleball. On December 21st, the MPD assisted Al's Pals in in providing toys, resources and food to Marco Lake Drive, an area which was heavily impacted by the landfall of Hurricane Ian in 2022. Bringing organizations and volunteers together for one common goal creates relationships for future opportunities to collaborate when called upon. Fostering positive interactions with youths in our community is integral in developing long lasting relationships with our agency and to help those families who feel strained or isolated during the holiday season.



MIPD and Al's Pals at the Marco Lake Drive Toy Run



MIPD with Naples Therapeutic Riding Center at Christmas 1st Responder Style



Community members at the Pickle Ball with the Police Toys for Tots Drive

# <u>December Police Activity</u> Crime report:

In December 2023, 48 incidents were reported to the Marco Island Police Department. Total crimes against persons showed an 86% decrease in 2023 due to a reduction in instances of Domestic Battery. Property crimes decreased in December 2023 due to a significant decrease in thefts. Miscellaneous crimes showed a decrease due to fewer criminal traffic incidents than in December 2022. In December 2023, crimes against society, such as driving under the influence incidents showed an increase. The Marco Island Police Department had 7 arrests in December of 2023 for incidences of criminal traffic, DUI, and simple assault.

2023 vs	s. 2022 Crimes I	by Category, Non-Criminal Offens	es	
Dec-2023		Dec-2022		'23 v.'22
Crimes against Persons	# of incidents	Crimes against Persons	# of incidents	Diff.
Domestic Battery	0	Domestic Battery	4	
Assault	1	Assault	2	
Intimation/Stalking	0	Intimation/Stalking	1	
Total	1	Total	7	-86%
Property Crimes		Property Crimes		
Theft	3	Theft	10	
Criminal Mischief/ Vandalism*	0	Criminal Mischief/ Vandalism	3	
Fraud	1	Fraud	1	
Hit and Run	1	Hit and Run	3	
Total	5	Total	17	-71%
Misc. Crimes		Misc. Crimes		
Others (Trespass, Warrants, etc)	0	Others (Trespass, Warrants, etc)	2	
Criminal Traffic	3	Criminal Traffic	5	
Total 3		Total	7	-57%
Crimes against Socie	ety	Crimes against Society		
DUI	3	DUI	0	
Narcotics	0	Narcotics	5	
Total	3	Total	5	-40%
Other Incidents		Other Incidents		
Marchman Act	3	Marchman Act	1	
Baker Act	2	Baker Act	4	
Operation Medicine Cabinet	0	Operation Medicine Cabinet	2	
Non-Criminal incidents	31	Non-Criminal incidents	52	
Total	36	Total	59	-39%
* Includes multiple offenses per o	case			



The 2023 MIPD Sworn Officers

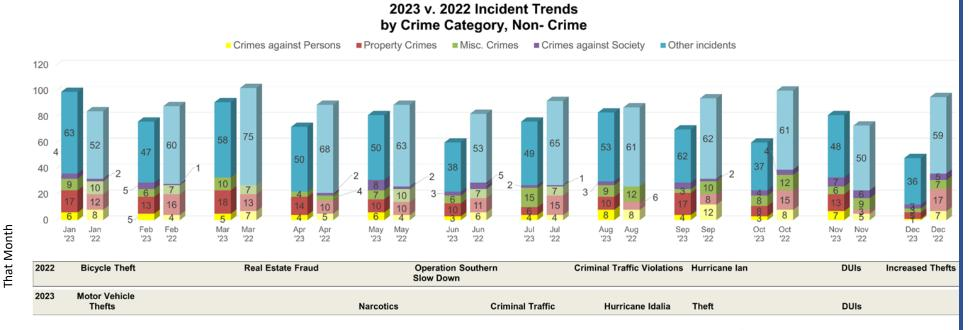
Note: Multiple criminal offenses may have occurred within some incidents.

This reporting aligns with new crime data collection requirements from the Florida Department of Law Enforcement and the FBI. This announcement for crime reporting was covered in the February 2022 monthly report.

Non-criminal incidents are reports that do not have a criminal offense or are information reports. Examples include fraud cases (outside of Marco Island jurisdiction), other agency assists, lost and found items and medical assists.

#### 2022 vs 2023 Incident Crime Trends

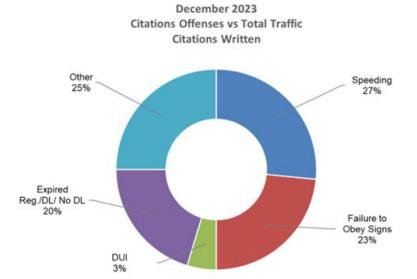
In November 2023, there were 41 non-criminal incidents reported. 22% of non- criminal incident reports were comprised of reports for suspicious online activities. 5% of reports were referencing assistance to other agencies including Collier EMS, Marco Island Fire Department, and other law enforcement agencies. 17% of non-criminal incident reports are for lost and found property. The Marco Island Police Department will accept found property into our property and evidence department for safekeeping until an owner can be located.



# **December Traffic Patrol**

Major Incident

In December 2023, there were 118 traffic citations and warnings issued by the Marco Island Police Department. Of the citations issued, 23% were for failure to obey traffic signs or traffic lights. 27% were due to an excess in posted speed. 20% of citations were for operating a motor vehicle with an expired registration or driver's license. Other citations issued were for violations including safety belt infractions, improper passing, and illegal U-turns. In December 2023, the Marco Island Police Department arrested 6 people for traffic violations. 3 arrests were for DUIs, and 3 were for driving with no valid or suspended drivers' licenses. 6 licenses were seized during traffic stops due to suspensions or revocations. 2 license plates were seized during traffic stops.



#### <u>December Reserve / Auxiliary Program Activity Hours</u>

Reserve and Auxiliary Police Officers are unpaid volunteers who are certified by the State of Florida to perform in the law enforcement role. These officers must meet the Department's and State of Florida's annual retraining / certification requirements. Reserve and Auxiliary personnel are required to volunteer a minimum of 16 hours per month. They perform a variety of functions for our department and community which are outlined in the chart below. Once a month Reserve and Auxiliary Officers have a staff meeting to review policy changes, attend training and address planning and logistical requirements.

Activity Type	December	November	Current Year 2023		
Administrative	12	15	211		
Background Investigations	0	0	0		
Beach Patrol	0	0	70		
Community Events	50	10	242		
Investigations / Follow-up	0	0	0		
Marine Patrol	0	0	20		
Monthly Meeting	7	5	86		
Park Patrol	Park Patrol 3		11		
Special Duty (Paid)	Special Duty (Paid) 82		1211		
Special Duty (Unpaid)	0	0	0		
Solo Patrol	0	0	36		
2nd OFC Patrol	0	0	52		
Program Coordination	15	15	225		
Training	7	10	357		
Weather Event	0	0	9		
Other	0	0	0		
Total	176	127	2,529		

# <u>Special Duty Hours – Performance of Law Enforcement Duties Compensated by Outside Vendors</u>

Special Details in December totaled 263 1 95 hours from November.

United Church	Security	18 Hours
Island Country Club	Security	88 Hours
Presbyterian Church	Security	21 Hours
Rose Marina Concert	Security	10 Hours
JW Marriott Concert	Security	20 Hours
MI Yacht Club	Security	4 Hours
Gulf Coast Runners	Traffic	12 Hours
San Marco Catholic Church	Security/Traffic	17 Hours
JCMI Concert	Security	3 Hours
Farmer's Market	Traffic	70 Hours
	Island Country Club Presbyterian Church Rose Marina Concert JW Marriott Concert MI Yacht Club Gulf Coast Runners San Marco Catholic Church JCMI Concert	Island Country Club Presbyterian Church Rose Marina Concert JW Marriott Concert MI Yacht Club Gulf Coast Runners San Marco Catholic Church JCMI Concert Security Security Security Security Security Security Security Security/Traffic

#### **Training**

- Officer Prigge and Lieutenant Casabona completed training to become Law Enforcement Field General Instructors.
- Officer Ferris and SRO McElroy completed basic patrol rifle training with CCSO.

# **Employees News**

• Sergeant Kries and Officers Smith, Schmid, Carey, Campbell were presented with Pheonix Awards for lifesaving efforts while on patrol.

# <u>December Detective Bureau Monthly</u> <u>Investigative Report</u>

#### **Cases Closed by Detective Bureau:**

**Domestic Disturbance**- A detective was traveling in an unmarked vehicle and observed a domestic disturbance in progress. The pedestrians were stopped, the situation mitigated, and a report completed. Case Closed.

	Dec-23	Dec-22	23 vs. 22 Diff.
Closed	35	58	-40%
Cleared	6	14	-57%
Open	6	8	-25%
Suspended	1	9	-89%
Total	48	89	-46%

**Suspicious Incident-** An incident regarding a dispute over plants between neighbors was determined to be a civil problem. Case Closed.

**Petit Theft** – A theft of food at a restaurant was investigated with no surveillance video or suspect leads developed. Case Inactive.

**Death Investigation** – The medical examiner provided a report that a death was accidental due to a drug overdose. Case Closed.

**Suspicious Incident** – Regarding a check issued to a contractor which never arrived by US Mail and was intercepted by unknown person(s). The bank has reimbursed the reporter. Case Closed.

**Burglary of Conveyance** – Vehicle broken into by window smash and purse stolen. No investigative leads are left after searching surveillance videos and investigative databases. Case Inactive.

**Assist Other Agency** – A report of a sex crime led to the discovery that the offense occurred in the county. Referred to other agency.

**Petit Theft** – A porch package theft was reported. After checking all leads, the suspect(s) were not identified. Case Inactive.

**Grand Theft** – Investigation into stolen boat trailer utilizing investigative databases did not result in the identification of a suspect or the recovery of the trailer. Case Inactive.

**Sex Offender** – A visiting sex offender was served with the City Sex Offender ordinance and the requirements of the ordinance were explained. Compliance was gained. Case Closed.

Case Management		Arrests/Warrants/Prosecution/ Hearings	
Supplemental Reports 51		Warrant Checks	175
Det. Supervisor Review of Reports	61	Arrest Warrant Request	3
Det. Supervisor Evidence Log Processing		Contact with the State Attorney's Office	1
Initial Reports Written 4		Risk Protection Orders	1
Exploratory (Collection / Documentation)		Follow up / Assists	
Evidence Submissions	5	Case Follow-Ups	55
Interviews	16	Bulletins Created/ Distributed	1
Videos Processed from WatchGuard	14	Call Ins from Off Duty	1
Death Investigations	1	Other Agency Assists	1
FDLE Trips for Evidence	1	Policing	
Subpeona Requests	4	Sex Offender Checks	1
		Traffic Stops	2
		Road Patrol Coverage	2

#### **December Marine Report**

Marine officers observed a steady decrease in boater traffic on Marco Island waterways and transient vessels at anchorage in Smoke House and Factory Bays during the month of December. All vessels were following Coast Guard regulations.

Marine unit officers responded to One marine emergency (MERT) call during the month of December:

On December 12<sup>th</sup> Marine Officer Ferris responded to locate a boat attempting to get to their dock at the Marco Island Yacht Club from the mouth of the Marco River. The operator of the boat appeared to

be suffering from a medical condition and was unable to operate the vessel and a passenger was attempting to

captain the boat. Sgt. Montgomery maneuvered the ranger over to the patient's vessel so that Officer Ferris could board and operate the damaged vessel. As this took place Marco Island Fire Rescue arrived on scene and Officer Ferris was able to get the boat to the slip so that the patient could get the medical attention he needed.

December 2023 Marine Incidents

Canal, Bay River and Gulf patrol

Sanitation inspections Factory Bay

Assist Boater/Citizen Contacts

Patrols/Inspections of Marinas

Sanitation Inspections Smoke House Bay

MERT (Marine Emergency Response Team)

Patrols/ Business Checks\*

Total events

Vessel Stops

Citations/ Warnings

Suspicious Vessels

Resource Checks

**Boater Safety Checks** 

We had two major weather/rain events this month and marine officers worked together to make sure boats were secure and pumps were working properly.

Marine officers decorated the police vessel in preparation for the annual Christmas Island Style parades. During Marco Island's largest boat parade to date, officers assisted with vessel safety to ensure a successful event.

#### **Beach Report**

December overall beach vents decreased 24% vs December events for 2022. Season is in full swing which is evident from this month's large increase with Information/Directions Events from last month. Information/Directions was also the highest number of all the Events for December.

On December 27<sup>th</sup>, two beachgoers came across an injured Tern who had a hook in its beak. They, along with Code Officers Warder and Curry were successful in safely handing the Tern over to the Audubon of the Western Everglades for treatment.



EVENTS:	
Information/Directions	84
Patrol Activity	83
Pick-up Litter and Debris	81
Inspect/Check Beach Signs	58
Community Oriented Policing	39
Youth Badge/Photo Op/Giveaways	37
Shorebird Flushing	28
Dog on Beach	15
Bikes on Beach	11
911 Call Response	10
Injured/Sick Bird	5
Glass on Beach	5
Courtesy Transport	4
Detail	4
Assist	4
Vessel Assist	1
Drones/Kites	1
Follow Up	1

Dec-23

301

87

105

23

9

6

5

0

1

23

25

17

0

Dec-22

354

182

50

14

12

3

4

3

3

0

0

7

76

6

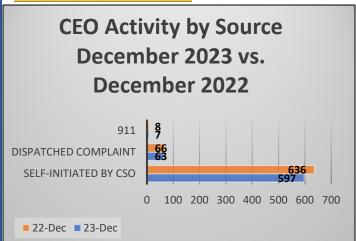
#### **Code Enforcement:**

In December the Code Enforcement Unit continued to work towards balancing the issues that are of importance to the residents of Marco Island, as well as aiding in multiple injured bird rescues. Our officers actively assisted in keeping our smaller island residents safe at school crossings and assisted with Holiday Toy Distribution.

The most significant code violations for the month of December were silt fence violations, encroachments onto the sidewalk, and litter/debris violations. Silt fences support soil stabilization and keeping the sidewalks encroachment free promotes safer pedestrian pathways around the Island.

7

#### **Code Enforcement Cases**







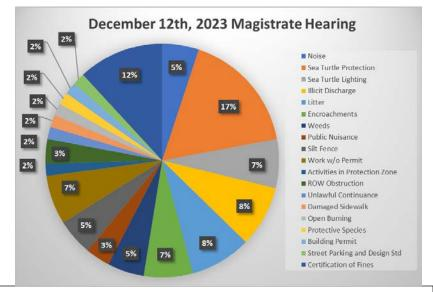
Code Enforcement Officers Warder and Curry with assistance from beachgoers rescue an injured Tern.



Type of Violation	Number of Violations
Silt Fence	23
Encroachments	20
Litter and Debris	19
Trash on Swale	19
Boat and Trailer Parking	17
Parking Citation	13
Weeds	12
Irrigation	10
Public Nuisance	9
Right of Way Obstruction	9
RV Permit	8
Abandoned or Derelict Trailer/Vehicle	7
Trash Citations	5
Parking on Unapproved Surface	4
Work Without a Permit	4
Commercial Vehicle Parking/Storage	3
Damaged Sidewalk	3
Illicit Discharge	3
Staging	3
Pruning Maintenance and Removal	3
Parking and Storage of Certain Vehicles	2
RV Parking	2
Stormwater Pollution	2
Signage	2
Noise Violation	2
Protection and Permitting	2
Noxious Plants	1
Activities Within Protection Zone	1
Fences	1
Boat Dock	1
Dumpster Design Regulations	1
Plant Material and Installation	1
Prohibited Exotic Vegetation Removal	1

#### **December Special Magistrate Hearing**

53 Cases were presented at the December 12th, 2023 Magistrate Hearing. 12% of cases were Certification of Fines. 17% of cases were due to Sea Turtle Protection Efforts.



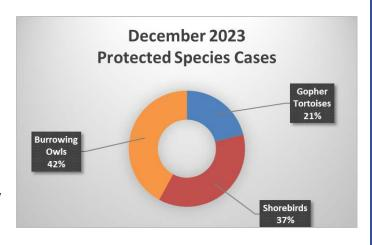
\*\*\* This figure reflects the total number of violations and not the number of cases. This is to account for cases with multiple violations.

For more information regarding the Special Magistrate Hearings please visit:

https://marcoisland.legistar.com/Calendar.aspx

# **Code Enforcement Protected Species**

Of the 8 burrowing owl cases, 2 were unfounded, 1 case led to the issuance of an NOV, 4 cases resulted in verbal warnings and 1 case resulted in the issuance of a citation. Of the 4 Gopher Tortoise cases, 2 involved compromised or damaged silt fences, which are part of the protection zone. These cases resulted in the issuance of NOV's. Two cases involved the possible damage of a gopher tortoise burrow by vehicles. One case was investigated by Code Officers and FWC, which led to the scoping of the burrow by Audubon of



Western Everglades, (AWE). Thankfully no Gopher Tortoises were found injured. No action could be taken since the subject vehicle and driver could not be identified. There were 7 cases involving shore birds. There were two injured shorebirds that were rescued and turned over to AWE. There were two deceased birds, one pelican and one royal tern. AWE was notified of both.

#### **Code Enforcement: Water Quality**

During the month of December 2023, Code Enforcement issued a total of 28 Notices of Violation, for Municipal Separate Storm Sewer Systems (MS4). 23 violations were issued for Silt Fence, either damaged or missing. 11 violations complied by the compliance date. 12 are still non-compliant and will be scheduled for the January 30<sup>th</sup> Magistrate hearing. 3 violations were issued for Illicit Discharge and are scheduled for the January 30<sup>th</sup> magistrate hearing. 2 violations were for Stormwater pollution with one case complaint and the other will be scheduled for the January 30<sup>th</sup> Magistrate hearing.


## **Community Engagement Report**

# #Bettertogether Highlight



Members of the MIPD teamed up with Meals of Hope and Marco Island Community members at Marco Island Charter Middle school to help pack meals for families in need.

## **December Top Performing Posts**



The MIPD wished Marco Island visitors and guests a Happy Holidays.

Lieutenant
Gallup,
Sergeant
Belardo and
Officer Carey
remove a
Burmese
Python from a
bush in
Hideaway
Beach.





Code
Enforcement
Officer
Youngkin
rescued an
injured pelican
which was
turned over to
AWE for
treatment.

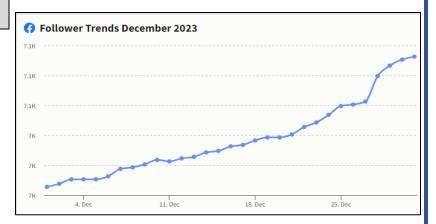
# Connect with us @Marcolsland PD



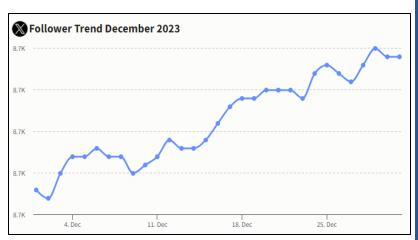




Number of followers for MIPD Facebook, Instagram, Twitter







# Appendix:

# December 2023 vs. December 2022

	JAN	FEB	MAR	APR	MAY	JUN		JUL		AUG	SEP	ОСТ	NOV	DEC	
Community Oriented	2,249	1,855	1,989	2,018	2,066	2,032		2,181		1,950	1,862	2,104	2,201	2,155	2022
Policing Activities	2,024	1,621	1,889	1,932	2,053	2,145		2,218		1,833	1,805	2,121	1,941	2,004	2023
Extra Patrols	9,392	7,250	7,353	8,115	7,972	7,675		7,379		7,722	7,441	7,991	8,854	7,896	2022
Extra Patrois	7,500	6,591	7,044	7,217	6,849	7,503		7,651		7,166	7,276	7,096	6,694	6,189	2023
Parking Complaints	30	89	80	57	32	19		33		41	34	3	12	28	2022
Parking Complaints	25	78	94	56	47	26		103		51	31	48	44	16	2023
Noise Complaints	37	43	61	50	48	44		92		56	33	28	22	38	2022
Noise Complaints	35	26	51	39	59	33		69		36	32	15	29	33	2023
Traffic Stops	844	690	711	799	625	709		864		786	638	446	611	609	2022
Trainic Stops	657	592	550	604	515	523		688		521	472	525	419	392	2023
Noise Complaints	2	1	1	2	4	4	*	1 *	ķ	7 *	1	3	2	1	2022
Verified	1	0	2	2	6	1		3	1	5	7	0	5	2	2023
Tueffie Citations	135	106	143	119	91	96		114		139	112	27	83	80	2022
Traffic Citations	111	89	64	65	53	69		105		100	118	110	116	69	2023
Traffic, Parking & Vessel	201	212	203	197	187	194		215		210	171	55	122	134	2022
Written Warnings	146	152	152	139	67	175		357		182	158	172	165	59	2023
Vehicle Crash	49	38	46	42	21	11		39		15	51	24	20	23	2022
venicie Crasn	48	44	44	32	25	9		29		23	9	17	25	14	2023
Criminal Cases - Open	11	16	7	10	7	4		5		5	6	11	5	8	2022
Criminal Cases - Open	11	15	12	8	12	10		10		10	5	5	13	6	2023
Criminal Cases - Closed	46	61	72	63	64	52		65		61	61	63	42	58	2022
Criminal Cases - Closed	60	52	62	52	41	25		50		52	47	33	39	35	2023
Criminal Cases - Cleared	2	6	12	4	12	13		10		15	15	16	17	14	2022
Cililliai Cases - Cleared	15	12	15	7	1	8		13		14	10	11	12	6	2023
Criminal Case - Follow-	45	37	52	47	46	31		32		33	31	38	6	31	2022
Ups	55	62	86	47	56	41		50		16	30	46	68	55	2023
Crime or Incident	84	90	100	89	89	79		91		88	88	100	73	89	2022
Reports Taken	99	79	97	72	79	56	Ш	76		80	67	54	78	48	2023
Persons Arrested	13	6	10	4	11	11		12		15	14	13	15	15	2022
i cisons Arresteu	17	10	13	5	9	7	Ц	13		12	10	14	12	7	2023
Beach Patrol Events	557	563	717	671	982	569		872		753	644	531	553	622	2022
Deadil I diloi Evellis	534	626	718	566	661	599	Ш	697		191	527	534	451	471	2023
Marine Patrol Events	337	459	712	459	636	435		635		895	487	450	734	354	2022
	647	499	1,024	955	822	872		1,055		430	267	471	382	301	2023
Calla fau Camrica	13,124	11,744	12,337	13,119	12,548	12,071		12,518		12,522	12,057	12,424	13,323	12,710	2022
Calls for Service	12,646	11,065	12,204	10,881	10,433	11,276		11,624		11,472	10,552	10,734	10,213	9,561	2023
Calla fan Camilaa data nafla															

Calls for Service data reflects activity captured in an agency's Computer-Aided Dispatch (CAD) System for any call (not per incident) that causes a police officer or code enforcement officer to take an action or expend agency resources, whether agency-initiated or citizen initiated.

<sup>\*</sup> Note, may be under-reported due to CAD coding issue.

Vehicle Count Daily Averages														
Jolley Bridge North bound	NA	NA	NA	NA	8,233	5,615	5,28	3	4,571	4,760	5,916	5,746	5,137	2023
Jolley Bridge South bound	NA	NA	NA	NA	9,263	7,011	3,42	3	5,898	6,858	8,469	7,662	4,224	2023

Note: Data was uable to be retrieved Jan- May due to damages sustained by Hurricane Ian.



2023 MIPD Staff